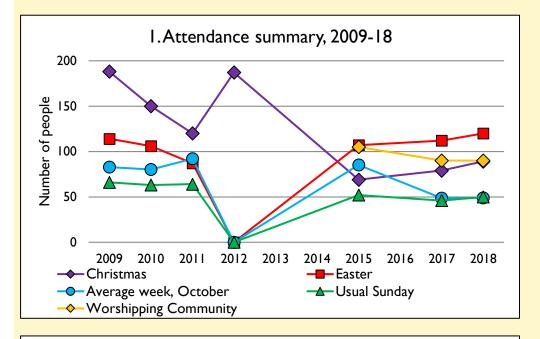
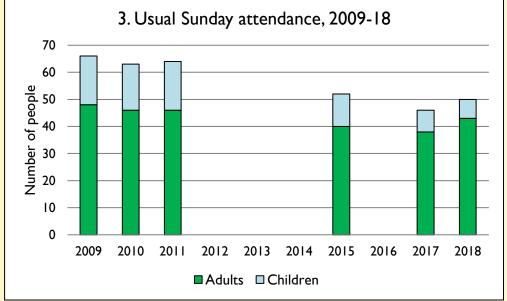
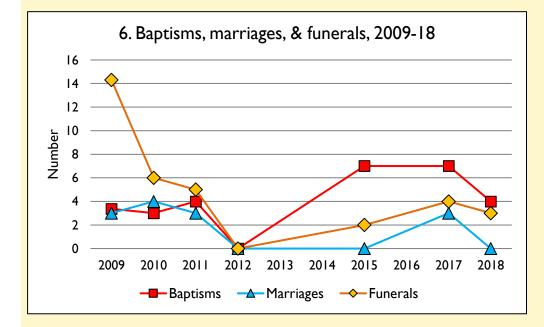
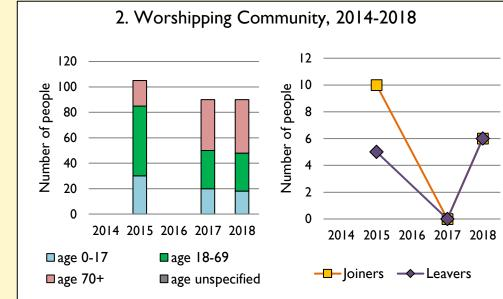
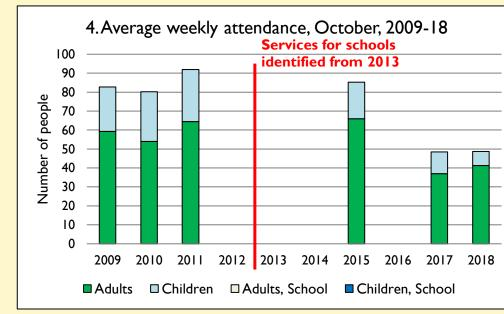
Dashboard for the parish of Shireshead: St James in the Deanery of LANCASTER and MORECAMBE

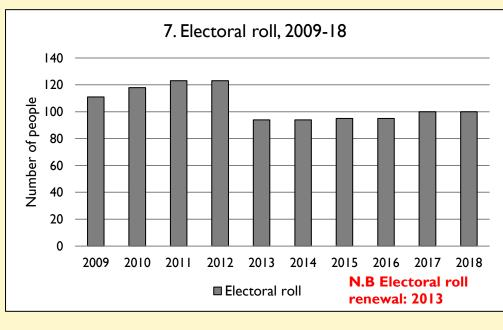


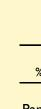






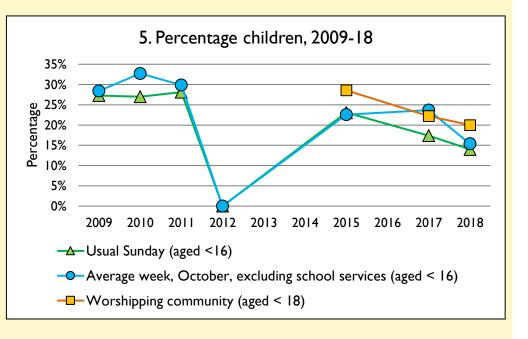






Parish deprivation rank (IMD, 2015): 8658 (1=most deprived parish in the Church of England, 12,425=least deprived)

For more detailed census & deprivation info: see http://arcg.is/IRaS4CS https://www.churchofengland.org/researchandstats and http://www2.cuf.org.uk/poverty-england/poverty-map Number of churches in parish (2018): I Parish code: 530254



Attendance statistics: taken from annual Statistics for Mission returns. Average weekly attendance: attendance at Sunday and midweek church services & fresh expressions in October; Figs 1 & 5 do not include attendance at services for schools. Easter: Easter Eve & Easter Day; Christmas: Christmas Eve & Christmas Day. Baptisms: all baptisms & thanksgivings. Marriages: marriages and services of prayer & dedication after civil marriages. Funerals: those held in church & at crematoria/cemeteries. Worshipping Community information has been collected from 2012 onwards. Census data: taken from the 2011 national Census. Deprivation statistics: IMD taken from the English Indices of Deprivation, published by the Department for Communities & Local Government, Sept 2015. The above statistics have been mapped onto parish boundaries so are approximations. For more information, see: https://www.churchofengland.org/researchandstats

Variations in attendance from year to year may be the result of changes in the number of churches that submitted returns, or changes in parish/benefice structure. Number of churches included in returns: 2009 1; 2010 1; 2011 1; 2012 1; 2013 0; 2014 0; 2015 1; 2016 1; 2017 1; 2018 1. Produced by the Research and Statistics Unit, Church House, Great Smith Street, London SWIP 3AZ. Date of production: 30/8/19 Every effort has been made to ensure that data are reliable. We would be grateful to be notified of any significant errors or omissions by email to statistics.unit@churchofengland.org



Parish census and deprivation summary

Parish population (2011): 1280				
	Parish	Diocese	National	
% aged 0-17	18%	21%	21%	
% aged 18-44	25%	35%	37%	
% aged 45-64	33%	26%	25%	
% aged 65 & over	24%	18%	۱6%	
% Christian	78%	67%	59%	
% non-Christian religion	۱%	8%	9%	

Parish population (2011): 1280

This dashboard contains figures as submitted by churches currently in the parish

Follow us on Twitter: @cofestats

Research and Statistics

THE CHURCH

OF ENGLAND